	2020 Purdue Football
40)	Game Notes
	Game 2 - at Illinois
	Oct. 31, 2020

Schedule/Results					
Date	Opponent	TV	Time/Result		
10/24	lowa	BTN	W, 24-20		
10/31	at Illinois	BTN	Noon		
11/7	at Wisconsin	ABC	3:30 p.m.		
11/14	Northwestern	TBA	TBA		
11/20	at Minnesota	TBA	TBA		
11/28	Rutgers	TBA	TBA		
12/5	Nebraska	TBA	TBA		
12/12	at Indiana	TBA	TBA		
12/19	TBA	TBA	TBA		
		All tin	nes are Eastern		

Gameday Broadcast Information						
Television	BTN					
Play-By-Play	Brandon Gaudin					
Analyst	James Laurinaitis					
Sideline	Rick Pizzo					
Radio	Purdue Sports Properties					
Play-By-Play	Tim Newton					
Analyst	Pete Quinn					
Sirius/XM/Internet	138/195/957					

Postgame Media Policies

The Purdue locker room will remain closed following all football games. Media should request players through Matt Rector of the Purdue Athletics Communications staff during the fourth guarter.

Purdue head coach Jeff Brohm and four selected players will be available via Zoom. Assistant coaches will not be available. Brohm will speak at the podium first via Zoom, then players will be made available around the room via Zoom.

Strategic Communications

Associate AD Communications	Kassidie Blackstock
Primary Football Contact	Matt Rector
Rector's Cell	765-237-1330
Rector's e-mail	rector@purdue.edu

Purdue University Quick Facts

Location	West Lafayette, Indiana
Founded	1869
Conference	Big Ten
Colors	Old Gold and Black
Nickname	Boilermakers
President	Mitchell E. Daniels Jr.
Athletics Director	Mike Bobinski
Head Coach (Year)	Jeff Brohm (4th)
Alma Mater	Louisville (1989)

Purdue-Illinois Series Data

Illinois leads the series tied 45-44-6 *Current Streak:* Illinois won the last meeting, snapping a three-game Purdue winning streak. *In Champaign:* Purdue leads 23-22-2 *First Meeting:* Nov. 22, 1890 – Purdue won 62-0 at home. *Last Meeting:* Oct. 13, 2019 – Illinois won 24-6 on the road. *Noteworthy:* David Blough passed for 377 yards and three touchdowns, as the Boilermakers knocked off the Fighting Illini 46-7 in Champaign in 2018. Isaac Zico caught five passes for 127 yards and two touchdowns, while Rondale Moore had an efficient 101 yards on four receptions. Running back D.J. Knox racked up a season-high 150 yards on 17 carries (8.8 ypc). Defensively, Purdue forced six Illinois drives to three or less plays, while allowing the Illini merely 250 yards of total offense, 77 of which came on their lone scoring drive in the first quarter ... More than one-third of the Fighting Illini's wins in the series came between 1897 and 1919, when they went 15-2-2 against the Boilermakers. Purdue has won 14 of the last 20 games – including six of 10 at home – dating to 1994.

Cannon Trophy

The Cannon was conceived by Purdue students more than 100 years ago but was first presented as a trophy by an Illinois alumnus 76 years ago. It all started in 1905 when a group of Purdue students took the weapon to Champaign in anticipation of firing it to celebrate a victory. Although Purdue did win the game 29-0, Illinois supporters, including Quincy A. Hall, had discovered the Cannon in its hiding place – in a culvert near the old Illinois field – and confiscated it before the Purdue students could start their "booming" celebration. Later, Hall moved the Cannon to his farmhouse near Milford, Illinois, where it survived a fire and gathered dust until Hall suggested it be used as a trophy between the two schools when the rivalry was resumed in 1943 after a 12-year lapse. Purdue leads the Cannon series 36-30-2, including 11 wins in the last 15 matchups.

King of the Comeback

Despite having only played in five career collegiate games, junior quarterback Aidan O'Connell has already engineered three game-winning drives in the final minutes of the fourth quarter. Taking over for an injured Jack Plummer with 4:21 to go against Nebraska last season, O'Connell went 6 for 6 for 62 yards on 12-play, 82-yard drive for the game-winning touchdown with 1:08 remaining. A week later, making his first collegiate start at Northwestern, O'Connell led the Boilermakers on an 11-play, 58-yard drive that ended with a game-winning 39-yard field goal by J.D. Dellinger with three seconds remaining in game. Trailing 20-17 late in the fourth quarter against lowa last week (6:00 minutes left), O'Connell helmed a 12-play, 72-yard drive that resulted with him finding sophomore sensation David Bell on 6-yard game-winning touchdown (his third of the day) with 2:15 remaining for the victory.

Picking Up Where He Left Off

Sophomore wide receiver David Bell kicked off the 2020 season just the way he ended the 2019 campaign - with a 100-yard receiving game. Bell wrapped up last season with three straight 100-yard games via the pass en route to being name the Big Ten Freshman of the Year and opened this year with another against lowa last week. He has broken the century mark in receiving yards seven times in 13 games at Purdue. Bell (2019-20) joins Rodney Carter (1985) and Keith Smith (2009) as the only three players in school history with four consecutive games with over 100 yards receiving. **David Bell's Last Four Games**

Nov. 9, 2019 at Northwestern - career-high 14 receptions, 115 yards, TD Nov. 23, 2019 at Wisconsin - 12 receptions, 108 yards, TD Nov. 30, 2019 vs. Indiana - 9 receptions 136 yards, TD Oct. 24, 2020 vs. Iowa - 13 receptions, 121 yards, career-high 3 TDs *Four-Game Totals = 48 receptions, 480 yards, 6 TDs (12 rpg / 120 ypg)*

Grinding It Out on the Ground

Junior running back Zander Horvath has been a work horse in the backfield in each of Purdue's last two games. In last season's Bucket Game against Indiana, Horvath rushed 23 times for 164 yards (7.1 ypc) and a pair of touchdowns. He followed that performance up with 21 carries for 129 yards (6.1 ypc) in the Boilermakers' season opener against Iowa last Saturday.

1

Pronunciation Guide

Alphabetical	
#1 Michael Alaimo	AH-lay-MOE
#10 Amad Anderson	ah-MAAD
#48 Kyle Bilodeau	BILL-uh-DUE
#70 Will Bramel	BRAY-mel
#19 Brooks Cormier	CORE-meer
#95 Jack Cravaack	CRAH-vack
#22 King Doerue	DOE-roo
#97 Semisi Fakasiieki	SAH-mee-SEE
	FHAK-uh-see-Eh-key
#93 Steven Faucheux	FOE-shay
#5 Da'Joun Hewitt	DAY-zahn
#40 Zander Horvath	HOR-voth
#50 Suleiman Kpaka	SUE-la-MON KUH-pock-UH
#1 Dedrick Mackey	DED-rick
#59 Dave Monnot III	Mono
#38 Brennan Thienem	an THEEN-uh-MIN
#31 Nick Zecchino	Zah-KEY-no

Numerical

#1 Michael Alaimo	AH-lay-MOE
#1 Dedrick Mackey	DED-rick
#5 Da'Joun Hewitt	DAY-zahn
#10 Amad Anderson	ah-MAAD
#19 Brooks Cormier	CORE-meer
#22 King Doerue	DOE-roo
#31 Nick Zecchino	zah-KEY-no
#38 Brennan Thienem	an THEEN-uh-MIN
#40 Zander Horvath	HOR-voth
#48 Kyle Bilodeau	BILL-uh-DUE
#50 Sulaiman Kpaka	SUE-la-MON KUH-pock-UH
#70 Will Bramel	BRAY-mel
#93 Steven Faucheux	FOE-shay
#95 Jack Cravaack	CRAH-vack
#97 Semisi Fakasiieki	SAH-mee-SEE
	FHAK-uh-see-Eh-key

Receiving Votes

The Boilermakers received eight votes in the latest version of the Associated Press Top 25 Poll. It is Purdue's first mention in the poll since being ranked 23rd in 2007.

Back-to-Back

Rondale Moore (2018) and David Bell's (2019) back-to-back Thompson-Randle El Big Ten Freshman of the Year honors are Purdue's first since Brian Fox and Eric Hunter were feted in 1988 and 1989, respectively, and merely the fifth time in conference history for players from the same school to be recognized in consecutive years (also Michigan's Steve Breaston and Mike Hart in 2003 and 2004, Wisconsin's Chris Borland and James White in 2009 and 2010, and Penn State's Deion Barnes and Christian Hackenberg in 2011 and 2012).

Back 4 Moore

Rondale Moore opted out of the 2019 season in August, but had a change of heart and rejoined the Boilermakers in September. Moore, who missed all but four games last season, electrified college football as a true freshman in 2018. That season, he became merely the third player in Big Ten history to record 100 or more receptions, finishing with 114 catches for 1,258 yards and 12 touchdowns. He broke the school record for all-purpose yards for both a game (313 vs. Northwestern) and in a season (2,215) en route to winning the 2018 Paul Hornung Award as the nation's most versatile player. He was named a consensus All-American in 2018, becoming the first true freshman in Big Ten history to be so honored.

Moore in 2018

- Paul Hornung Award recipient as the nation's most versatile player.
- First true freshman consensus All-American in Big Ten history.
- First-team All-America by the Associated Press.
- First-team All-America by Football Writers Association of America.
- First-team All-America by ESPN.com.
- First-team All-America by Sports Illustrated.
- First-team All-America by CBS Sports.
- Second-team All-America by the Sporting News.
- First-team Freshman All-America by the Associated Press.
- Big Ten Wide Receiver of the Year.
- Big Ten Freshman of the Year.
- First-team All-Big Ten (wide receiver and special teams).
- Four-time Big Ten Freshman of the Week.
- Broke the school record for most all-purpose yards in a season (2,215).
- Broke the school record for most all-purpose yards in a game (313).
- Tied the school record for most 100-yard receiving games (7).
- Caught 11 or more passes in a game six times.
- Is merely the third player in Big Ten history with 100 or more receptions (114) in a season.

Moore Bell

Rondale Moore and David Bell played in only four games together last season and never really had the time to impact the opposing defense's mindset. Bell found his stride in the Minnesota game, the same game that saw Moore go down for the year, finishing the final nine games of the year averaging 8.9 receptions and just under a 100 yards per game. In the nine-game stretch, Bell had six games over 100 yards receiving, including a season-high 197 yards at No. 23 Iowa, and caught six touchdown passes.

Brohms Away

Despite having to utilize the talents of a number of different players over his first three seasons due to injury, head coach Jeff Brohm's offense has thrived regardless of who is available on any given Saturday. The Boilermakers have averaged 413.9 yards of total offense and 27.2 points per game in 38 games under Brohm's leadership. Despite having to use four different guarterbacks (David Blough, Elijah Sindelar, Jack Plummer and Aidan O'Connell), collectively Brohm's three squads have passed for 3,000 yards each year, including 3,998 yards in 2018 alone.

Sophomore Sensations (Offense)

The definition of sophomore in Greek is "Wise or Enlightened Fool", but Purdue's second-year class is anything but. As true or redshirt freshmen last year, the 2020 sophomore class includes 2019's leading rusher (King Doerue, 130 carries for 451 yards) and receiver (David Bell, 86 receptions for 1,035). The sophomores also accounted for 56 percent of Purdue's rushing touchdowns and 59 percent of the Boilermakers' receiving scores from a year ago.

Superb Sophomores (Defense)

While not as numerous as the offense, Purdue's 2019 freshman class chipped in plenty on their own. Starting all 12 games as a true freshman, end George Karlaftis paced the Boilermakers with 17.0 tackles for loss and tied for the team lead with 7.5 sacks. Redshirt freshman Cory Trice and true freshman Cam Allen combined for four interceptions, including a team-high-tying three for Trice with one being returned 37 yards for a touchdown against Maryland.

Dependable Derrick

Senior Derrick Barnes has been a mainstay in Purdue's defensive lineup each of his previous three seasons. He has appeared in 38 career games, including 26 starts. He has been among the top tacklers on the team each of the last two seasons, finishing second with 63 stops last season and posting a

Weekly Media Availability

Sunday	Monday	Tuesday	Wednesday	Thursday	Friday	Saturday
No availability.	Jeff Brohm press conference at 11 a.m. via Zoom.	Three offensive players and one selected offensive assistant coach available after practice via Zoom.	Three defensive players and one selected defensive assistant coach available after practice via Zoom.	Jeff Brohm available after practice via Zoom.	No availability.	Jeff Brohm and four players available via Zoom after the game.

career-high 92 tackles in 2018 to finish third for the Boilermakers. He tied for the team lead in sacks last season with George Karlaftis (7.5).

Clarity on the Record

Despite not being able to be present at the opener against lowa on Oct. 24, Purdue's win over the Hawkeyes will be counted as a victory in Jeff Brohm's overall career and Purdue records.

Many Happy Returns

Cory Trice's 37-yard pick-6 against Maryland last year marked the fourth straight season Purdue has returned an interception for a TD. Trice also picked off another pass in the contest to become the first Boilermaker to have two interceptions in a game since Markus Bailey had a pair against Indiana in 2016. **Purdue Interceptions Returned for Touchdowns in the Last Four Years**

2016 Gelen Robinson 78 yards vs. Eastern Kentucky

- 2017 Ja'Whaun Bentley 76 yards vs. Minnesota
- 2018 Markus Bailey 41 yards vs. Ohio State
- 2019 Cory Trice 37 yards vs. Maryland

Dandy Dellinger

Kicker J.D. Dellinger enters his final season at Purdue third in school history in career field goal percentage and fifth in field goals made. Dellinger has connected on 34 of his 46 attempts as a Boilermaker (73.9 percent). As a junior last season, he was a career-best 13 of 16 on field goals, including a career-long 53-yarder against TCU. On kickoffs, Dellinger improved from seven touchbacks as a freshman to 40 last season.

Purdue Career Field Goal Percentage

- 1. .765 (26-34) Spencer Evans, 2017-18
- 2. .739 (34-46) J.D. Dellinger, 2016-17, 2019-
- 3. .737 (56-76) Carson Wiggs, 2008-11

Purdue Career Field Goals

- 1. 68 Travis Dorsch, 1998-2001
- 2. 56 Carson Wiggs, 2008-11
- 3. 43 Ben Jones, 2003-05
- 4. 36 Jonathan Briggs, 1985-87
- 5. 34 J.D. Dellinger, 2016-17, 2019-

Aerial Attack

With 420 yards passing against Maryland (Plummer) and 408 yards against Indian last season, Jack Plummer and Aidan O'Connell became the third and fourth Purdue quarterback to throw for over 400 yards in a game in Jeff Brohm's first three seasons as the Boilermakers' head coach. Purdue is the only school in Big Ten history to boast three quarterbacks with 400-yard passing games in the same season. Elijah Sindelar had 423 yards at Nevada and 509 yards vs. Vanderbilt earlier in 2019. Purdue has passed for 300 or more yards in 16 games under Brohm's leadership.

400+ Passing Yard Games Under Jeff Brohm

Player	Yards (Rank at Purdue)	Opponent, Date
David Blough	572 (1st)	vs. Missouri, Sept. 15, 2018
Elijah Sindelar	509 (t6th)	vs. Vanderbilt, Sept. 7, 2019
Elijah Sindelar	423 (18th)	at Nevada, Aug. 30, 2019
Jack Plummer	420 (19th)	vs. Maryland, Oct. 12, 2019
Aidan O'Connell	408 (25th)	vs. Indiana, Nov. 30, 2019

Honoring Morgan Burke

The Boilermakers will honor the life and legacy of former vice president and director of athletics Morgan J. Burke with a sticker on the rear of their helmets this season. Burke passed away June 15 after a year-long battle with amyloidosis (a rare disease that occurs when an abnormal protein builds up in organs and interferes with their normal function). He was 68. Burke headed up Purdue athletics from 1993 to 2016. Burke is survived by his wife, Kate, three children – Joyce (husband Ryan), Morgan Jr. (wife Molly) and Patrick (wife Courtney) – and four grandchildren: Kate, Andrew, Parker June and Emily.



2020 NUMERICAL ROSTER

				UMEN	ICAL	NUSIER
No.	Name	CI.	Pos.	Ht.	Wt.	Hometown (High School/Previous College)
0	* Milton Wright	So.	WR	6-3	195	Louisville, Ky. (Christian Academy Louisville)
1	Michael Alaimo	Fr.	QB	6-4	215	Montvale, N.J. (St. Joseph Regional)
1	** Dedrick Mackey	Jr.	CB	5-11	185	Miami, Fla. (Booker T. Washington)
2	Abdur-Rahmaan Yaseen	Fr.	WR	6-2	195	Southfield, Mich. (Walled Lake)
3	* David Bell	So.	WR	6-2	205	Indianapolis, Ind. (Warren Central)
4	Marvin Grant	R-Fr.	S	6-2	210	Detroit, Mich. (Martin Luther King)
4	** Rondale Moore	So.	WR	5-9	180	New Albany, Ind. (Trinity)
5	Da'Joun Hewitt	R-Fr.	RB	5-10	205	Nashville, Tenn. (Davidson Academy)
5	* George Karlaftis	So.	DE	6-4	270	West Lafayette, Ind. (West Lafayette)
	0					
6	Maliq Carr	Fr.	WR	6-5	230	Oak Park Mich. (Oak Park)
6	* Jalen Graham	So.	S	6-3	215	Detroit, Mich. (Cass Tech)
7	Tirek Murphy	Fr.	RB	5-10	215	Middle Village, N.Y. (Christ the King)
8	TJ Sheffield	R-Fr.	WR	5-11	185	Thompson's Station, Tenn. (Independence)
8	*** Anthony Watts	5th	DT	6-4	300	Houston, Texas (Jack Yates)
9	*** Lorenzo Neal	5th	DT	6-3	325	Houston, Texas (Saint Thomas)
9	Mershawn Rice	R-Fr.	WR	6-2	200	Reynoldsburg, Ohio (Reynoldsburg)
10	* Amad Anderson Jr.	So.	WR	5-11	175	Staten Island, N.Y. (Curtis)
11	* Kadin Smith	So.	CB	6-0	210	Taylorville, Ky. (Spencer County)
12	Dontay Hunter II	R-Fr.	DE	6-4	260	Westerville, Ohio (Westerville Central)
12	*** Jared Sparks	5th	WR	6-1	215	Geismar, La. (Dutchtown)
13	Geovante' Howard	Jr.	DB	6-0	190	Houston, Texas (Kilgore CC)
13	* Jack Plummer	So.	QB	6-5	220	Gilbert, Ariz. (Gilbert)
14	Marcellus Moore	Fr.	WR	5-8	160	Plainfield, Ill. (Plainfield North)
15	DaMarcus Mitchell	Jr.	LB	6-3	270	Thibodaux, La. (Southwest Mississippi CC)
16	* Aidan O'Connell	Jr.	QB	6-3	210	Long Grove, Ill. (Stevenson)
17	Austin Burton	Jr.	QB	6-2	200	Newton, Mass. (UCLA)
17	DJ Johnson	So.	CB	6-0	180	Indianapolis, Ind. (Iowa)
18	* Cam Allen	So.	CB	6-1	200	Bluefield, Va. (Graham)
19	Jack Albers	R-Fr.	QB	6-0	180	Louisville, Ky. (Dayton)
19	* Brooks Cormier	So.	Р	6-5	220	Tuscaloosa, Ala. (American Christian Academy)
20	* Alfred Armour	So.	RB	6-1	235	Indianapolis, Ind. (Warren Central)
21	Andrew Hobson	Fr.	QB	6-2	210	Indianapolis, Ind. (Hamilton Southeastern)
21	Sanoussi Kane	Fr.	S	6-0	205	Harlem, N.Y. (Blair Academy)
22	* King Doerue	So.	RB	5-10	220	Amarillo, Texas (Tascosa)
23	5	So.	S	6-3	210	
	* Cory Trice					Hopkinsville, Ky. (Christian County)
24	Nyles Beverly	R-Fr.	CB	6-0	195	Macedonia, Ohio (Nordonia)
25	Tyler Coyle	Gr.	LB/DB	6-2	215	Windsor, Conn. (UConn)
25	Jake Smith	Fr.	WR	6-3	200	Lafayette, Ind. (Harrison)
27	Anthony Romphf	Fr.	CB	6-0	190	Southfield, Mich. (Southfield Arts & Tech)
28	* Zac Collins	Jr.	Р	6-0	180	Louisville, Ky. (Saint Xavier)
29	*** Simeon Smiley	5th	CB	6-0	210	Pensacola, Fla, (Pensacola Catholic)
30	-		LS	6-2	190	Fitzgerald, Ga. (Fitzgerald)
	* Brooks Royal	Jr.				
31	* Nick Zecchino	Sr.	LS	6-0	205	Cedar Grove, N.J. (UConn)
32	* Elijah Ball	So.	S	6-1	205	Indianapolis, Ind. (Ben Davis)
33	*** Jackson Anthrop	5th	WR	5-11	190	West Lafayette, Ind. (Central Catholic)
34	Ryan Brandt	Fr.	S	6-1	210	Angola, Ind. (Angola)
35	Henry Lewis	R-Fr.	RB	5-10	190	Fishers, Ind. (Fishers)
35	Antonio Stevens	Fr.	S	6-2	190	Nashville, Tenn. (Battle Ground Academy)
	** Jaylan Alexander			6-1		
36	,	Jr.	LB		230	Hoffman Estates, Ill. (Hoffman Estates)
37	Caleb Lahey	Fr.	RB	5-10	210	Bismarck, Ill. (Bismarck-Henning/Rossville-Alvin)
37	Jacob Wahlberg	R-Fr.	LB	6-4	235	Muskegon, Mich. (Mona Shores)
38	*** Brennan Thieneman	5th	S	6-1	210	Noblesville, Ind. (Guerin Catholic)
39	* Zach Randall	Jr.	LB	5-11	225	Fishers, Ind. (Hamilton Southeastern)
40	** Zander Horvath	Jr.	RB	6-3	230	Mishawaka, Ind. (Marian)
41	Caleb Krockover	Fr.	K	5-9	190	West Lafayette, Ind. (West Lafayette)
41	Khali Saunders	R-Fr.	LB	6-3	230	Elmhurst, Ill. (Immaculate Conception)
42	Clyde Washington	Fr.	LB	6-3	220	Medford, N.J. (Lanape)
43	* Kieren Douglas	Jr.	LB	6-2	240	Pickerington, Ohio (Pickerington Central)
44	Kydran Jenkins	Fr.	LB	6-1	255	Louisville, Ga. (Jefferson County)
45	Byron Hubbard II	So.	LB	6-1	220	Westfield, Ind. (Westfield)
46	Nick Taylor	Fr.	LS	6-4	225	Indianapolis, Ind. (Lawrence North)
47	Brendan Cropsey	Fr.	P	6-0	190	Saline, Mich. (Saline)
47	* Jeff Marks	So.	DL	6-3	280	Mobile, Ala. (Davidson)
48	Kyle Bilodeau	R-Fr.	TE	6-5	250	Mechanicsville, Va. (Woodberry Forest)
49	Zane Greene	So.	S	6-0	200	Indianapolis, Ind. (Pike)
50	Sulaiman Kpaka	R-Fr.	DE	6-2	270	Grand Prairie, Texas (Grand Prairie)
51	Chase Triplett	Fr.	LB	6-3	245	Michigan City, Ind. (Michigan City)
52	Zac Tuinei	R-Fr.	LB/S	6-0	240	Noblesville, Ind. (Arkansas State)
53	Gus Hartwig	Fr.	OL	6-5	305	Zionsville, Ind. (Zionsville)
	5					
54	Josh Kaltenberger	Fr.	OL	6-5	305	Cranberry Township, Pa. (Seneca Valley)
54	Ben Kreul	Fr.	LB	6-3	235	Waukesha, Wis. (Catholic Memorial)
55	*** Derrick Barnes	Sr.	LB	6-1	245	Covington, Ky. (Holy Cross)
55						

No.	Name	CI.	Pos.	Ht.	Wt.	Hometown (High School/Previous College)
57	Will Chapman	R-Fr.	LB	5-11	225	Indianapolis, Ind. (Cathedral)
57	Chris Van Eekeren	R-Fr.	К	5-11	185	Chesterton, Ind. (Chesterton)
58	Branson Deen	So.	DE	6-2	275	Indianapolis, Ind. (Lawrence Central)
58	* Jimmy McKenna	So.	OL	6-5	300	Avon, Ohio (Avon)
59	Dave Monnot III	R-Fr.	OL	6-6	285	Joliet, Ill. (Joliet Catholic)
59	KJ Stokes	So.	DT	6-3	275	Millbrook, Ala. (Stanhope Elmore)
62	Ben Kuhns	R-Fr.	OL	6-4	295	Pendleton, Ind. (Pendleton Heights)
64	Luke Morris	Fr.	OL	6-6	280	West Lafayette, Ind. (McCutcheon)
67	Gus German	Fr.	OL	6-7	310	West Lafayette, Ind. (Central Catholic)
68	Cam Craig	R-Fr.	OL	6-5	305	Dublin, Ohio (Jerome)
69	Greg Long	Gr.	OL	6-4	295	El Paso, Texas (UTEP)
70	* Will Bramel	So.	OL	6-6	300	Danville, Ky. (Boyle County)
71	Nalin Fox	Fr.	OL	6-5	295	Pontiac, Mich. (Notre Dame Prep)
72	* Sam Garvin	Jr.	OL	6-3	295	Fishers, Ind. (Hamilton Southeastern)
73	Kyle Jornigan	R-Fr.	OL	6-4	315	Youngstown, Ohio (Cardinal Mooney)
74	* Eric Miller	So.	OL	6-7	300	Mason, Ohio (William Mason)
75	Spencer Holstege	R-Fr.	OL	6-5	305	Grand Rapids, Mich. (South Christian)
76	* Mark Stickford	Jr.	OL	6-5	305	Carmel, Ind. (Carmel)
77	* DJ Washington	Jr.	OL	6-4	315	Louisville, Ky. (Ballard)
78	*** Grant Hermanns	5th	OL	6-7	305	Albuquerque, N.M. (Rio Rancho)
79	Jared Bycznski	Fr.	OL	6-5	305	Berea, Ohio (Berea-Midpark)
80	Camdyn Childers	R-Fr.	WR	6-0	190	Fort Wayne, Ind. (Carroll)
81	Collin Sullivan	Fr.	WR	6-2	200	Round Rock Texas (Round Rock)
82	Grant Summers	R-Fr.	WR	5-11	180	Atlanta, Ga. (IMG Academy)
83	* Jack Cravaack	So.	TE	6-5	250	Cincinnati, Ohio (Madeira)
84	Edward Dellinger	Fr.	К	6-3	180	Charlotte, N.C. (Charlotte County Day)
84	Daniel Roach	Fr.	WR	5-8	185	West Lafayette, Ind. (Central Catholic)
85	*** J.D. Dellinger	5th	К	6-2	200	Charlotte, N.C. (Charlotte County Day)
85	Alex Maxwell	R-Fr.	WR	6-0	195	St. Leon, Ind. (East Central)
86	* Kory Taylor	So.	WR	6-5	205	Hilliard, Ohio (Bradley)
87	* Payne Durham	So.	TE	6-5	255	Suwanee, Ga. (Peachtree Ridge)
88	Garrett Miller	R-Fr.	TE	6-5	255	Round Rock, Texas (Round Rock)
89	Paul Piferi	R-Fr.	TE	6-5	230	Villa Park, Calif. (Villa Park)
89	Andrew Sowinski	Fr.	WR	6-0	170	Indianapolis, Ind. (Chatard)
90	* Lawrence Johnson	So.	DL	6-3	300	Fort Wayne, Ind. (Snider)
91	Ben Buechel	Fr.	TE	6-4	210	New Berlin, Wis. (Eisenhower)
92	Bryce Austin	Fr.	DT	6-2	310	Detroit, Mich. (Southfield Arts & Tech)
93	Steven Faucheux	R-Fr.	DT	6-5	300	West Chester, Ohio (Lakota West)
94	* Robert McWilliams III	Jr.	LB	6-4	240	South Miami, Fla. (Coral Gables)
95	Hayden Ellinger	Fr.	CB	6-0	210	Fort Wayne, Ind. (Bishop Dewenger)
96	Ben Furtney	Fr.	LB	6-0	210	South Elgin, Ill (St. Charles North)
96	Hunter MacDonald	R-Fr.	LS	6-2	235	Crown Point, Ind. (Crown Point)
97	** Semisi Fakasiieiki	5th	LB	6-2	230	Compton, Calif. (Dominguez)
98	Greg Hudgins III	Fr.	DE	6-4	280	Washington, D.C. (St. John's College Prep)
99	* Jack Sullivan	So.	DE	6-5	275	Plainfield, III. (Plainfield East)

* denotes letters earned.

Head Coach: Jeff Brohm

Assistant Coaches: Marty Biagi (Special Teams Coordinator/Defensive Assistant), Brian Brohm (Co-Offensive Coordinator/Quarterbacks), Bob Diaco (Defensive Coordinator/Linebackers), Anthony Poindexter (Co-Defensive Coordinator/Secondary), JaMarcus Shephard (Co-Offensive Coordinator/Wide Receivers), Chris Barclay (Running Backs), Greg Brown (Cornerbacks), Terrance Jamison (Defensive Line), Ryan Wallace (Tight Ends/Special Teams), Dale Williams (Offensive Line) Senior Analyst: Neil Callaway

Quality Control: JMichael Jonard (Offensive), Dan Rowe (Defensive)

Assistant Quality Control: Sean Marinan (Defensive), Justin Sinz (Offensive)

Graduate Assistants: Max Halpin, T.J. McCollum, Jontavius Morris, Jesse Schmitt

Strength & Conditioning Staff: Domenic Reno (Director of Football Strength & Conditioning), Dennis Love (Senior Associate Director), Christopher Aninye (Assistant Director), Keith Swift (Assistant Director)

Executive Director of Administration and Operations/Chief of Staff: Greg Brohm

Director of Player Personnel: Eron Hodges

Director of Player Development: Sean Pugh

LAST TIME PURDUE

RUSHING

Had 300 or more yards	vs. Eastern Michigan, Sept. 8, 2018 (341)
Had 400 or more yards	
Had 50 or more attempts	at Missouri, Sept. 16, 2017 (50)
Had four or more touchdowns	
Had two players with 100 yards	vs. Eastern Michigan, Sept. 8, 2018 D.J. Knox (152) and Markell Jones (109)

PASSING

Had 400 or more yards vs. Indiana, Nov. 30, 2019 (408) Had 500 or more yards vs. Vanderbilt, Sept. 7, 2019 (509) Had 45 or more attempts vs. Indiana, Nov. 30, 2019 (50) Had 30 or more completions at Northwestern, Nov. 9, 2019 (30) Threw four or more touchdowns vs. Maryland, Oct. 12, 2019 (3)
Had 30 or more completionsat Northwestern, Nov. 9, 2019 (30)
Threw four or more touchdowns
Threw three interceptionsat Michigan State, Oct. 27, 2018 (3)
Threw four or more interceptionsvs. Northwestern, Nov. 12, 2016 (4)

RECEIVING

Had two players with 100 yards	
Had three players with 100 yards	vs. Missouri, Sept. 15, 2018 (Rondale Moore 137, Brycen Hopkkins 136 and Isaac Zico 100)

COMBINATION OFFENSE

Had a 200-yard passer and a 100-yard rushervs. lowa, Oct.. 24, 2020 (Aidan Oc'Connell 282 yards passing and Zander Horvath 129 yards rushing) Had a 100-yard rusher and a 100-yard receivervs. lowa, Oct. 24, 2020 (Zander Horvath 129 yards rushing and David Bell 121 yards receiving)

TOTAL OFFENSE

Had 500 or more yards of total offense	vs. Indiana, Nov. 30, 2019 (589)
Had 600 or more yards of total offense	at Illinois, Oct. 13, 2018 (611)
Ran 75 or more total plays of offense	vs. lowa, Oct. 24, 2020 (77)
Ran 85 or more total plays of offense	vs. Arizona, Dec. 27, 2017 (93)

SCORING

Scored 40 or more points	vs. Indiana, Nov. 30, 2019 (41)
Scored 50 or more points	
Scored 60 or more points	at Indiana, Nov. 22, 2008 (62)
Allowed 30 or more points	
Allowed 40 or more points	
Allowed 50 or more points	
Was held scoreless	
Held opponent scoreless	vs. Southeast Missouri, Sept. 17, 2011 (59-0)

GIVEAWAYS/TAKEAWAYS

Did not commit a turnover	vs. Ohio State, Oct. 20, 2018
Committed five or more turnovers	at Nevada, Aug. 30, 2019 (5)
Recorded four or more takeaways	
Recorded five or more takeaways	vs. Nebraska, Oct. 31, 2015 (5)
Intercepted four or more passes	vs. Boston College, Sept. 22, 2018 (4)
Returned an interception for a touchdown	vs. Maryland, Oct. 12, 2019 (Cory Trice, 37 yards)
Returned a fumble for a touchdown	vs. Virginia Tech, Sept. 19, 2015 (Danny Ezechukwu, 90 yards)

DEFENSE

Held opponent to 50 or fewer rushing yards	vs. Nebraska, Oct. 28, 2017 (40)
Held opponent to 100 or fewer passing yards	vs. Illinois, Oct. 26,2019 (26)
Held opponent to 200 or fewer yards of total offense	vs. Eastern Kentucky, Sept. 1, 2012 (190)
Scored a safety	at Indiana, Nov. 26, 2016 (Jake Replogle)
Recorded five or more sacks	vs. Eastern Michigan, Sept. 8, 2018 (6)

SPECIAL TEAMS

Returned a kickoff for a touchdown	
Returned a punt for a touchdown	vs. Northern Illinois. Sept. 19, 2009 (Aaron Valentin, 62 yards)
Returned a blocked punt for a touchdown	vs. Northern Colorado, Sept. 6, 2008 (Mike Conway, 11 yards)
Blocked a punt	at Wisconsin, Oct. 14, 2017 (Garrett Hudson)
Blocked a field goal	at Michigan State, Oct. 27, 2018 (Lorenzo Neal)
Blocked a PAT kick	at Iowa, Nov. 21, 2015 (Jake Replogle)
Had a field goal blocked	
Missed a kicking PAT	at Illinois, Oct. 13, 2018 (Spencer Evans)
Scored a 2-point conversion	
Did not punt	
Had a punt blocked	
Recovered an onside kick (as kicking team)	

MISCELLANEOUS

MISCELEAREOUS	
Had 30 or more first downs	vs. Indiana, Nov. 28, 2015 (30)
Had 35 or more minutes of possession time	vs. Maryland, Oct. 12, 2019 (37:06)
Was involved in an overtime game	vs. Indiana, Nov. 30, 2019 (L, 41-44 3OT) [5-10 all-time in overtime games]

LAST TIME A BOILERMAKER

RUSHING	
Rushed for 100 yards or more	Zander Horvath vs. Iowa, vs. Iowa, Oct 24, 2020 (129)
Rushed for 150 yards or more	Zander Horvath vs. Indiana, Nov. 30, 2019 (164)
Rushed for 200 yards or more	Markell Jones vs. Indiana, Nov. 25, 2017 (217)
Rushed for 150 yards or more Rushed for 200 yards or more Rushed for 250 yards or more	Mike Alstott at Indiana, Nov. 24, 1995 (265)
Quarterback rushed for 100 or more yards	Rob Henry at Northwestern, Oct. 9, 2010 (132)
Rushed 20 or more times Rushed 30 or more times	Zander Horvath vs. Iowa, vs. Iowa, Oct 24, 2020 (21)
Rushed 30 or more times	Markell Jones vs. Indiana, Nov. 25, 2017 (31)
Rushed for three touchdowns	D.J. Knox vs. Ohio State, Oct. 20, 2018 (3)
Rushed for four or more touchdowns	Kory Sheets vs. Miami (Ohio), Sept. 9, 2006 (4)
Had a run of 50 yards or more	Ronadale Moore vs. Eastern Michigan, Sept. 8, 2018 (53)
Had a run of 60 yards or more	Ronadale Moore vs. Northwestern, Aug. 30, 2018 (76)
Had a run of 70 yards or more	Ronadale Moore vs. Northwestern, Aug. 30, 2018 (76)
Had a run of 70 yards or more Had a run of 80 yards or more	Akeem Hunt at Indiana, Nov. 29, 2014 (82)

PASSING

Passed for 300 or more yards	Aidan O'Connell vs. Indiana, Nov. 30, 2019 (408)
Passed for 400 or more yards	
Passed for 500 or more yards	Elijah Sindelar vs. Vanderbilt, Sept. 7, 2019 (509)
Attempted 40 or more passes	Aidan O'Connell vs. Iowa, vs. Iowa, Oct. 24, 2020 (50)
Attempted 50 or more passes	Aidan O'Connell vs. Iowa, vs. Iowa, Oct., 24, 2020 (50)
Completed 20 or more passes	Aidan O'Connell vs. Iowa, vs. Iowa, Oct 24, 2020 (31)
Completed 30 or more passes	Aidan O'Connell vs. Iowa, vs. Iowa, Oct 24, 2020 (31)
Threw four touchdowns	Elijah Sindelar vs. Vanderbilt, Sept. 7, 2019 (5)
Threw five or more touchdowns	Elijah Sindelar vs. Vanderbilt, Sept. 7, 2019 (5)
Completed a pass of 50 yards or more	Aidan O'Connell vs. Indiana, Nov. 30, 2019 (72)
Completed a pass of 60 yards or more Completed a pass of 70 yards or more	Aidan O'Connell vs. Indiana, Nov. 30, 2019 (72)
Completed a pass of 70 yards or more	Aidan O'Connell vs. Indiana, Nov. 30, 2019 (72)
Completed a pass of 80 yards or more	David Blough vs. Iowa, Nov. 3, 2018 (82)
Threw three or more interceptions	David Blough at Michigan State, Oct. 27, 2018 (3)

RECEIVING

Caught seven or more passes	
Caught 10 or more passes	
Caught 15 or more passes	Keith Smith vs. Michigan State, Nov. 14, 2009 (15)
Had 100 or more yards receiving	David Bell vs. Iowa, vs. Iowa, Oct 24, 2020 (121)
Had 150 or more yards receiving	David Bell at lowa, Oct. 19, 2019 (197)
Had 200 or more yards receiving	Rondale Moore vs. Vanderbilt, Sept. 7, 2019 (220)
Caught two touchdowns	David Bell vs. Iowa, vs. Iowa, Oct 24, 2020 (3)
Caught three or more touchdowns	
Caught a pass of 50 yards or more	Brycen Hopkins vs. Indiana, Nov. 30, 2019 (72)
Caught a pass of 60 yards or more	Brycen Hopkins vs. Indiana, Nov. 30, 2019 (72)
Caught a pass of 70 yards or more	
Caught a pass of 80 yards or more	Terry Wright vs. Iowa, Nov. 3, 2018 (82)

TOTAL OFFENSE

Had 400 or more yards total offense	Aidan O'Connell vs. Indiana, Nov. 30, 2019 (402)
Had 500 or more yards total offense	Elijah Sindelar vs. Vanderbilt, Sept. 7, 2019 (519)
Had 100 yards both passing and rushing	Brandon Kirsch at Michigan State, Nov. 16, 2002 (208 passing, 125 rushing)

ALL-PURPOSE

Had 150 or more all-purpose yards	Zander Horvath vs. Indiana, Nov. 30, 2019 (239)
Had 200 or more all-purpose yards	Zander Horvath vs. Indiana, Nov. 30, 2019 (239)
Had 250 or more all-purpose vards	

SCORING

Scould	
Accounted for five or more touchdowns	Elijah Sindelar vs. Vanderbilt, Sept. 7, 2019 (5 passing, 1 rushing)
Accounted for six or more touchdowns	Elijah Sindelar vs. Vanderbilt, Sept. 7, 2019 (5 passing, 1 rushing)

DEFENSE

Intercepted two or more passes	Cory Trice vs. Maryland, Oct. 12, 2019 (2)
Intercepted three or more passes	Anthony Brown vs. Nebraska, Oct. 31, 2015 (3)
Intercepted four or more passes	
Recovered two or more fumbles	Ryan Russell vs. Minnesota, Oct. 8, 2011 (2)
Recorded 10 or more tackles	Jaylan Alexander vs. Iowa, Oct. 24, 2020 (10)
Recorded 15 or more tackles	Ben Holt vs. TCU, Sept. 14, 2019 (17)
Had two or more sacks	

SPECIAL TEAMS

SPECIAL TEANS	
Scored 10 or more points kicking	
Kicked four field goals	
Kicked five or more field goals	Rick Anderson vs. Michigan State, Oct. 25, 1980 (5)
Kicked a field goal of 50 or more yards	
Had a punt 60 or more yards	
Had a punt 70 or more yards	
Punted 10 or more times	Joe Schopper vs. Michigan, Sept. 23, 2017 (11)
Totaled 100 or more punt return yards	Anthony Chambers vs. Penn State, Oct. 11, 2003 (149)
Totaled 100 or more kickoff return yards	
7	

LAST TIME AN OPPONENT

5	Indiana, Nov. 30, 2019 (50)
Had four or more touchdowns	
Had two players with 100 yards	TCU, Sept. 14, 2019 (Darius Anderson, 179, and Sewo Olonilua, 106)
PASSING	
	Indiana, Nov. 30, 2019 (337)
	at Indiana, Nov. 24, 2018 (51) Ohio State, Oct. 20, 2018 (73)
	Indiana, Nov. 30, 2019 (3)
RECEIVING	
	Indiana, Nov. 25, 2017 (Taysir Mack 132 and Simmie Cobbs 105)
TOTAL OFFENSE	
Had 500 or more yards total offense	Indiana, Nov. 30, 2019 (522)
	Wisconsin, Nov. 23, 2019 (606)
Ran 80 or more plays of offense	TCU, Sept. 14, 2019 (82)
SCORING	
	Indiana, Nov. 30, 2019 (44)
scored 50 or more points	Auburn, Dec. 28, 2018 (63)
TAKEAWAYS	Illinois, Oct. 26, 2019 (Tony Adams 13 yards)
DEFENSE	
	Northwestern, Nov. 9, 2019
	Wisconsin, Nov. 23, 2019 (50)
Held Purdue to 200 or fewer passing yards	Illinois, Oct. 26, 2019 (136)
Held Purdue to 300 or fewer yards total offense	
SPECIAL TEAMS	
	Northern Illinois, Sept. 28, 2013 (Tommylee Lewis, 99 yards)
	Boston College, Sept. 22, 2018
MISCELLANEOUS	
Had 35 or more minutes of possession time	Indiana, Nov. 30, 2019 (38:05)

COMBINED OFFENSE

Had a 100-yard rusher and a 100-yard receiver Indiana, Nov.30, 2019 (Sampson James 118 yards rushing and Whop Philyor 136 yards receiving)

INDIVIDUALS

Had a 100-yard rusher	Sampson James, Indiana, Nov. 30, 2019 (118)
Had a 300-yard passer	Peyton Ramsey, Indiana, Nov. 30, 2019 (337)
Had a 100-yard receiver	
Had 15 or more tackles	Trevor Morris, at Rutgers, Oct. 21, 2017 (15)

2020 GAME-By-GAME STARTERS

Offensive Starters											
Opponent	WR/TE/RB	WR/FB	LT	LG	С	RG	RT	TE	QB	WR	RB/WR
Iowa Illinois Wisconsin Northwestern Minnesota Rutgers Nebraska Indiana TBA	Bell	Anderson	Hermanns	Craig	Garvin	Jornigan	Long	Durham	O'Connell	Wright	Armour
Defensive Starters											
Opponent	DE	DT	DT	DE	LB	LB	LB/NB	СВ	SS	FS	CB
lowa Illinois Wisconsin Northwestern Minnesota Rutgers Nebraska Indiana TBA	Karlaftis	Johnson	Deen	Mitchell	Graham	Barnes	J. Alexander	Mackey	Allen	Thieneman	Trice

YEAR-By-YEAR CAREER STARTS

	OFFE	NSE						DEFENSE				
<u>Player</u>	17	18	19	20	Total	Player	16	17	18	19	20	Total
Grant Hermanns	6	9	12	1	28	Lorenzo Neal	4	12	12	0	0	28
Jackson Anthrop	11	2	3	0	16	Derrick Barnes		2	11	12	1	26
Jared Sparks	5	9	1	0	15	Anthony Watts		0	11	6	0	16
Rondale Moore		9	4	0	13	George Karlaftis				12	1	13*
Will Bramel			10	0	10	Brennan Thieneman		0	3	8	1	14
David Bell			9	1	10	Lawrence Johnson				9	1	10
Amad Anderson Jr.			8	1	9	Dedrick Mackey				9	1	10
King Doerue			8	0	8	Jalen Graham				8	1	9
Mark Stickford			8	0	8	Jaylan Alexander			1	6	1	8
Sam Garvin			7	1	8*	Simeon Smiley				6	0	6
Jack Plummer			6	0	6	Cory Trice				5	0	5
Milton Wright			5	1	6	Semisi Fakasiieiki				4	0	4
Payne Durham			4	1	5	Cam Allen					1	1
Zander Horvath			4	0	4	Branson Deen					1	1
Aidan O'Connell			3	1	4	DaMarcus Mitchell					1	1
Alfred Armour			2	1	3							
Eric Miller			2	0	2	* denotes consecutive	starts.					
Cam Craig				1	1							
Kyle Jornigan				1	1							
Greg Long				1	1							

2020 Purdue Touchdown Breakdown

Yards	No. of TD	Length of Drive	Time of Possession	TD Drives
1-9	2	-	0:01-0:59	0
10-19	1	-	1:00-1:30	0
20-29	0	-	1:31-1:59	0
30-39	0	-	2:00-2:59	0
40-49	0	-	3:00-3:59	3
50-59	0	-	4:00-4:59	0
60-69	0	1	5:00-5:59	0
70-79	0	2	6:00-6:59	0
80-89	0	-	7:00+	0
90+	0	-	<u>OT</u>	0
Totals	3	3	Totals	3
Longest TD: 1	11 yards, vs. Iowa		Shortest TD Drive Time: 3:02, vs. lowa	3
	6 yards, vs. lowa		Longest TD Drive Time: 3:53, vs. lowa	
Shortest TD:	6 yards, vs. Iowa TD Drives: 71		Longest TD Drive Time: 3:53, vs. lowa Avg. TD Drive Time: 3:33	
Shortest TD:				
Shortest TD:	TD Drives: 71	TDs		
Shortest TD: Avg. yards on Plays on TD D	TD Drives: 71	TDs 0	Avg. TD Drive Time: 3:33	
Shortest TD: Avg. yards on Plays on TD D 1 Play	TD Drives: 71		Avg. TD Drive Time: 3:33	
Shortest TD: Avg. yards on Plays on TD D 1 Play 2 Plays	TD Drives: 71	0	Avg. TD Drive Time: 3:33	
Shortest TD: Avg. yards on	TD Drives: 71	0	Avg. TD Drive Time: 3:33	
Shortest TD: Avg. yards on Plays on TD D 1 Play 2 Plays 3 Plays 4 Plays	TD Drives: 71	0	Avg. TD Drive Time: 3:33	
Shortest TD: Avg. yards on Plays on TD D Play Plays Plays Plays Plays Plays Plays	TD Drives: 71	0	Avg. TD Drive Time: 3:33	
Shortest TD: Avg. yards on Plays on TD D 1 Play 2 Plays 3 Plays 4 Plays 5 Plays 5 Plays 5 Plays	TD Drives: 71	0	Avg. TD Drive Time: 3:33	
Shortest TD: (Avg. yards on Plays on TD D 1 Play 2 Plays 3 Plays 4 Plays 5 Plays 5 Plays 5 Plays 7 Plays	TD Drives: 71	0	Avg. TD Drive Time: 3:33	
Shortest TD: Avg. yards on Plays on TD D Plays Plays Plays Plays Plays Plays Plays Plays Plays Plays Plays	TD Drives: 71	0	Avg. TD Drive Time: 3:33	
Shortest TD: Avg. yards on Plays on TD D 1 Play 2 Plays 3 Plays 4 Plays 5 Plays 5 Plays 5 Plays 7 Plays 8 Plays 9 Plays	TD Drives: 71	0	Avg. TD Drive Time: 3:33	
Shortest TD: Avg. yards on Plays on TD D Play Plays Plays Plays Plays Plays Plays Plays Plays Plays Plays Plays Plays	TD Drives: 71	0 0 0 0 0 0 0 0 2	Avg. TD Drive Time: 3:33	
hortest TD: Avg. yards on Plays	TD Drives: 71	0 0 0 0 0 0 0 2 0 1	Avg. TD Drive Time: 3:33	
Shortest TD: (Avg. yards on Plays on TD D 1 Play 2 Plays 3 Plays 4 Plays 5 Plays 5 Plays 9 Plays 9 Plays 10 Plays 11 + Plays Shortest Drive	n TD Drives : 71	0 0 0 0 0 0 0 2 0 2 0 1 a (Twice)	Avg. TD Drive Time: 3:33	

2020 PURDUE RED ZONE NUMBERS

Opponent	No.	Pct.	TD	Rush/Pass	FG	Missed FG	Int.	Fumbles	Downs	Half
lowa Illinois Wisconsin Northwestern Minnesota Rutgers Nebraska Indiana TBA	4-5	80%	3	0/3	1	0	1	0	0	0
Season Totals	4-5	80%	3	0/3	1	0	1	0	0	0

2020 OPPONENT RED ZONE NUMBERS

Opponent	No.	Pct.	TD	Rush/Pass	FG	Missed FG	Int.	Fumbles	Downs	Half
lowa Illinois Wisconsin Northwestern Minnesota Rutgers Nebraska Indiana <u>TBA</u>	4-5	80%	2	2/0	2	0	0	1	0	0
Season Totals	4-5	80%	2	2/0	2	0	0	1	0	0

Opponent	Drives	TD	FG	Missed FG	Punts	Fumbles	Int	Downs	Half	Avg. Start
lowa Illinois Wisconsin Northwestern Minnesota Rutgers Nebraska Indiana TBA	13	3	1	0	6	0	2	0	1	P 26
Season Totals Scoring on char	13 nge of posses	3 sion:	1	0	6	0	2	0	1	

2020 OPPONENT DRIVE CHARTS

Opponent	Drives	TD	FG	Missed FG	Punts	Fumbles	Int	Downs	Half	Avg. Start
lowa	13	2	2	0	6	2	0	1	0	129
Illinois										
Wisconsin										
Northwestern										
Minnesota										
Rutgers Nebraska										
Indiana										
TBA										
Season Totals	13	2	2	0	6	2	0	1	0	
Scoring on chan		sion:	2	J. J	J.	-	°,	·	Ŭ	

2020 Scoring Drives

Game	Obtained	Scoring Play	Plays	Yards	TOP	Score	Quarter	Time
lowa	Punt	Bell 9-yard reception	9	66	3:53	7-0	1st	7:07
	Kickoff	Bell 11-yard reception	9	75	3:02	14-14	2nd	1:40
	Kickoff	Dellinger 29-yard field goal	14	71	4:52	17-20	4th	8:20
	Fumble	Bell 6-yard reception	12	72	3:45	24-20	4th	2:15
Illinois		,						

Wisconsin Northwestern Minnesota Rutgers Nebraska Indiana TBA

MOVING THE CHAINS Third Do

Third Down Conversions													
Purdue	3&1	3&2	3&3	3&4	3&5	3&6	3&7	3&8	3&9	3&10	3&11+	Totals	
Conv-Att	0-0	1-2	0-1	1-2	3-4	0-2	1-2	0-1	0-1	0-0	0-1	6-16	
Pct.	0 %	50 %	0 %	50 %	75 %	0 %	50 %	0 %	0 %	0 %	0 %	37.5 %	
Purdue's Longest Third Down Conversion: 3rd and 7, O'Connell pass to Bell for 22 yards, vs. Iowa													

Opponents	3&1	3&2	3&3	3&4	3&5	3&6	3&7	3&8	3&9	3&10	3&11+	Totals	
Conv-Att	2-2	0-0	0-0	0-0	0-0	1-1	1-1	0-1	0-1	0-4	0-3	4-13	
Pct.	100 %	0 %	0 %	0 %	0 %	100 %	100 %	0 %	0 %	0 %	0 %	30.8 %	
Opponent's Longest Third Down Conversion: 3rd and 7 Jowa													

Opponent's Longest Third Down Conversion: 3rd and 7, Iowa

Fourth Down Conversions													
Purdue	4&1	4&2	4&3	4&4	4&5	4&6	4&7	4&8	4&9	4&10	4&11+	Totals	
Conv-Att	1-1	0-0	0-0	0-0	0-0	0-0	0-0	0-0	0-0	0-0	0-0	1-1	
Pct.	100 %	0 %	0 %	0 %	0 %	0 %	0 %	0 %	0 %	0 %	0 %	100 %	
Purdue's Longest Fourth Down Conversion: 4th and 1, Horvath rush for 2 yards, vs. Iowa													

Opponents	4&1	4&2	4&3	4&4	4&5	4&6	4&7	4&8	4&9	4&10	4&11+	Totals
Conv-Att	0-0	0-0	0-0	1-1	0-0	0-0	0-0	0-0	0-0	0-1	0-0	1-2
Pct.	0 %	0 %	0 %	100 %	0 %	0 %	0 %	0 %	0 %	0 %	0 %	50 %

Opponent's Longest Fourth Down Conversion: 4th and 1, Iowa

202	20 FIRST	Downs	_ T	URNO	VEI	r Tae	BLE ((0)	
Rushing			Takeaways	Ta	akeawa	ays		-Resul	t
Zander Horvath			Opponent	Fum.		Total	TD	FG	Pts.
ſotal	1		lowa	2	0	2	1	0	7
			Illinois						
Receiving David Bell	7		Wisconsin Northwestern						
Vilton Wright			Minnesota						
Payne Durham			Rutgers						
Total	14		Wisconsin						
			Indiana						
Total First Downs David Bell	7		TBA						
Zander Horvath Vilton Wright	7		Totals	2	0	2	1	0	7
Payne Durham	2		Giveaways	G	iveawa	ays		-Resul	t
Penalty Total			Opponent			Total	TD	FG	Pts.
			lowa	0	2	2	0	1	3
			Illinois Wisconsin						
			Northwestern						
			Minnesota						
			Rutgers						
			Wisconsin						
			Indiana						
			TBA						
			Totals	0	2	2	0	1	3
Fir	RST-AND-	GOAL							
	Purdue	Opponent							
Possessions	0								
Total Scores									
Touchdowns									
	0								
	0								
Field Goals									
Missed Field Goals									
nterception									
Fumbles									
Downs	••••••								
		()							
Clock									
Clock Scoring Pct Touchdown Pct	0 %								

PurdueSports.com | @BoilerFootball | #BoilerUp

2020 LONG PLAYS (20+ YARDS)

Rushing (1) Zander Horvath

Passing (2) Bell from O'Connell Wright from O'Connell

Returns (0)

* Denotes scoring play

33Iowa22
20Iowa
Iowa



#0 Milton Wright Sophomore Wide Receiver

2020 GAME-BY-GAME RECEIVING STATS

Opponent	Rec	Yds	Avg	TD	Long	0
Iowa	7	85	12.1	0	20	lo
Illinois						
Wisconsin						W
Northwestern						Ν
Minnesota						Μ
Rutgers						R
Nebraska						Ν
Indiana						In
TBA						TE
Totals	7	85	12.1	0	20	To



#3 David Bell Sophomore Wide Receiver

2020 GAME-BY-GAME RECEIVING STATS

ng	Opponent	Rec	Yds	Avg	TD	Long
20	lowa	13	121	9.3	3	22
	Illinois					
	Wisconsin					
	Northwestern					
	Minnesota					
	Rutgers					
	Nebraska					
	Indiana					
	TBA					
20	Totals	13	121	9.3	3	22



#4 Rondale Moore Sophomore Wide Receiver

2020 GAME-BY-GAME RECEIVING STATS

Opponent	Rec	Yds	Avg	TD	Long
Iowa	DNP		•		-
Illinois					
Wisconsin					
Northwestern					
Minnesota					
Rutgers					
Nebraska					
Indiana					
TBA					
Totals					

2020 GAME-BY-GAME RUSHING STATS

Opponent	Att.	Yds	Avg	TD	Long
lowa	DNP		-		_
Illinois					
Wisconsin					
Northwestern					
Minnesota					
Rutgers					
Nebraska					
Indiana					
TBA					
Totals					

		Career Recei	iving Totals					Career Receivir				Career Receiving Totals			
Year	Rec	Yds	Avg/C	TD	Long	Year	Rec	Yds	Avg/C	TD	Long	Year	Rec	Yds	Avg/C
2019	18	288	16.0	1	59	2019	86	1,035	12.0	7	54	2018	114	1,258	8.8
2020	7	85	12.1	0	20	2020	13	121	9.3	3	22	2019	29	387	13.3
Totals	25	373	14.9	1	59	Totals	99	1,156	11.7	10	54	2020			
												Totals	143	1,645	11.5

		ning Totals			
Year	Att	Yds	Avg/R	TD	Long
2018	21	213	10.1	2	76
2019	3	3	1.0	0	4
2020					
Totals	24	216	9.0	2	76

Long

70 70

70

TD

12 2

14

	Career	[.] Highs	
Receptions	7	vs. Iowa, 2020	Receptions
Receiving Yards.	85	vs. Iowa, 2020	Receiving Yards
Long Reception	59	vs. Maryland, 2019	Long Reception
TD Receptions	1	vs. Maryland, 2019	TD Receptions

Career Highs

D Receptions	3	vs. Iowa, 2020
ong Reception	54	at lowa, 2019
eceiving Yards	197	at lowa, 2019
eceptions	14	at Northwestern, 2019.

Career Highs

Receptions	13	vs. Vanderbilt, 2019
Receiving Yards	220	vs. Vanderbilt, 2019
Long Reception	70	Twice
TD Receptions	2	Multiple times
Rushing Attempts	4	vs. Wisconsin, 2018
Rushing Yards	79	vs. Northwestern, 2018
Rushing TDs	1	Twice



#5 Da'Joun Hewitt **R-Freshman Running Back**

2020 GAME-BY-GAME RUSHING STATS

Opponent	Att.	Yds	Avg	TD	Long
lowa	0	0	0.0	0	Ō
Illinois					
Wisconsin					
Northwestern					
Minnesota					
Rutgers					
Nebraska					
Indiana					
TBA					
Totals	0	0	0.0	0	0



#8 ΤJ Sheffield **R-Freshman** Wide Receiver

2020 GAME-BY-GAME RECEIVING STATS



#9 Mershawn Rice **R-Freshman** Wide Receiver

2020 GAME-BY-GAME RECEIVING STATS

Yds	Avg	TD	Long	Opponent	Rec	Yds	Avg	TD	Long	Opponent	Rec	Yds	Avg	TD	Long
0	0.0	0	0	lowa Illinois Wisconsin Northwestern Minnesota	0	0	0.0	0	Ō	lova Illinois Wisconsin Northwestern Minnesota	DNP				
				Rutgers Nebraska Indiana TBA						Rutgers Nebraska Indiana <u>TBA</u>					
0	0.0	0	0	Totals	0	0	0.0	0	0	Totals					

		Career Rush				Career Receiving Totals							Career Receiving Totals					
Year	Att	Yds	Ăvg/R	TD	Long	Year	Rec	Yds	Avg/C	TD	Long	Year	Rec	Yds	Avg/C	TD	Long	
2019	6	9	1.5	0	4	2019	2	12	6.0	0	8	2020			5			
2020	0	0	0.0	0	0	2020	0	0	0.0	0	0							
Totals	6	9	1.5	0	4	Totals	2	12	6.0	0	8							

Career Highs	Career Highs	Career Highs
5 1 , .	Receptions	Receptions Receiving Yards
Rushing TDs vs. Maryland, 2019	Long Reception	Long Reception
Long Rush44 vs. Maryland, 2019	TD Receptions	TD Receptions



#10 Amad Anderson Jr. Sophomore Wide Receiver

2020 GAME-BY-GAME RECEIVING STATS

Opponent	Rec	Yds	Avg	TD	Long
lowa	2	9	4.5	0	5
Illinois					
Wisconsin					
Northwestern					
Minnesota					
Rutgers					
Nebraska					
Indiana					
TBA					
Totals	2	9	4.5	0	5



#12 Jared Sparks 5th-Year Wide Receiver





#13 Jack **Plummer** Sophomore Quarterback

2020 GAME-BY-GAME PASSING STATS

Rec	Yds	Avg	TD	Long	Opponent	Rec	Yds	Avg	TD	Long	Opponent	Cmp-Att-Int Pct	Yds	TD Long
2	9	4.5	0	5	lowa Illinois Wisconsin Northwestern Minnesota Rutgers	2	6	3.0	0	6	lowa Illinois Wisconsin Northwestern Minnesota Rutgers	DNP		
					Nebraska Indiana TBA						Nebraska Indiana TBA			
2	9	4.5	0	5	Totals	2	6	3.0	0	6	Totals			

	(Career Recei				Career Receiving Totals						Career Passing Totals					
Year	Rec	Yds	Avg/C	TD	Long	Year	Rec	Yds	Avg/C	TD	Long	Year	Cmp-Att-Int	Pct.	Yds	TDL	.ong
2019	31	343	11.1	3	54	2017	19	222	11.8	0	34	2019	144-241-8	59.8	1.603	11	54
2020	2	9	4.5	0	5	2018	28	274	9.8	0	19	2020					
Totals	33	352	10.7	3	54	2019	8	108	13.5	1	50	Totals	144-241-8	59.8	1.603	11	54
						2020	2	6	3.0	0	6				.,		
						Totals	57	610	10.7	1	50						

Career Highs	Career Highs	Career Highs
5	5	5
Receptions	Receptions 11at Northwestern, 2017	Completions
Receiving Yards67at Northwestern, 2019	Receiving Yards 130at Northwestern, 2017	Attempts at Iowa, 2019
Long Reception	Long Reception 50 vs. Vanderbilt, 2019	Passing Yards
TD Receptions 1 Multiple Times	TD Receptions 1 vs. Vanderbilt, 2019	Passing TDs 3 vs. Maryland, 2019
		Long Pass 59 vs. Maryland, 2019



#16 Aidan O'Connell _{Junior} Quarterback

2020 GAME-BY-GAME PASSING STATS

Opponent	Cmp-Att-In	t Pct	Yds	TD L	ong	
lowa	31-50-2	62.0	282	3	22	
Illinois						
Wisconsin						
Northwestern						
Minnesota						
Rutgers						
Nebraska						
Indiana						
TBA						
Totals	31-50-2	62.0	282	3	22	



King Doerue Freshman Running Back

#22

2020 GAME-BY-GAME RUSHING STATS

Opponent	Att.	Yds	Avg	TD	Long
lowa	DNP		-		•
Illinois					
Wisconsin					
Northwestern					
Minnesota					
Rutgers					
Nebraska					
Indiana					
TBA					
Totals					



#33 Jackson Anthrop _{Junior} Wide Receiver

2020 GAME-BY-GAME RECEIVING STATS

Rec	Yds	Avg	TD	Long
DNP		•		-
				<u> </u>

	Career	Passing 1	Fotals					Career Rus						Career Recei			
Year	Cmp-Att-Int	Pct.	Yds	TD	Lona	Year	Att	Yds	Ävg/R	TD	Long	Year	Rec	Yds	Avg/C	TD	Long
2019	103-164-4	62.8	1,101	8	72	2019	125	429	3.4	5	26	2017	47	423	9.0	5	35
2020	31-50-2	62.0	282	3	22	<u>2020</u>						2018	8	54	6.8	0	11
Totals	134-214-6	62.6	1,383	11	72	Totals	125	429	3.4	5	26	2019	37	340	9.2	1	38
												2020					
												Totals	92	817	8.9	6	38

Career Highs	Career Highs	Career Highs
Completionsat Northwestern, 2019	Rushing Attempts 20vs. Minnesota, 2019	Receptions
Attempts 50 Twice, Last vs. Iowa, 2020	Rushing Yards	Receiving Yards
Passing Yards	Rushing TDs2vs. Minnesota, 2019	Long Receptionat Nevada, 2019
Passing TDs	Long Rush 26 vs. Maryland, 2019	TD Receptions
Long Pass 72 vs. Indiana, 2019		



#40 Zander Horvath _{Junior} Running Back

2020 GAME-BY-GAME RUSHING STATS

Opponent	Att.	Yds	Avg	TD	Long
lowa	21	129	6.1	0	33
Illinois Wisconsin					
Northwestern					
Minnesota					
Rutgers					
Nebraska Indiana					
TBA					
Totals	21	129	6.1	0	33



Kyle Bilodeau ^{R-Freshman} Tight End

#48

2020 GAME-BY-GAME RECEIVING STATS



#87 Payne Durham Sophomore Tight End

2020 GAME-BY-GAME RECEIVING STATS

Opponent	Rec	Yds	Avg	TD	Long	Opponent	Rec	Yds	Avg	TD	Long
lowa	DNP					lowa	4	41	10.3	0	16
Illinois						Illinois					
Wisconsin						Wisconsin					
Northwestern						Northwestern					
Minnesota						Minnesota					
Rutgers						Rutgers					
Nebraska						Nebraska					
Indiana						Indiana					
TBA						TBA					
Totals						Totals	4	41	10.3	0	16

2020 GAME-BY-GAME RECEIVING STATS

Opponent	Rec	Yds	Avg	TD	Long
Iowa	2	5	2.5	0	5
Illinois					
Wisconsin					
Northwestern					
Minnesota					
Rutgers					
Nebraska					
Indiana					
TBA					
Totals	2	5	2.5	0	5

		Career Rush	ning Totals				(Career Rece	iving Totals				(Career Recei	iving Totals		
Year	Att	Yds	Ävg/R	TD	Long	Year	Rec	Yds	Avg/C	TD	Long	Year	Rec	Yds	Avg/C	TD	Long
2018	9	42	4.7	1	14	2020			-		-	2019	9	82	9.1	4	26
2019	79	419	4.8	2	48							2020	4	41	10.3	0	16
2020	21	130	6.1	0	33							Totals	9	82	9.1	4	26
Totals	109	591	5.4	3	48												

Career Receiving Totals									
Year	Rec	Yds	Avg/C	TD	Long				
2018	4	38	9.5	0	22				
2019	17	142	8.4	1	25				
2020	2	5	2.5	0	5				
Totals	23	185	8.0	1	25				

Career	Highs	

Rushing Attempts	23	vs. Indiana, 2019
Rushing Yards	164	vs. Indiana, 2019
Rushing TDs	2	vs. Indiana, 2019
Long Rush	48	vs. Indiana, 2019
Receptions	4	vs. Indiana, 2019
Receiving Yards	49	vs. Nebraska, 2019
Long Reception	25	vs. Nebraska, 2019

Career Highs									
Receptions									
Receiving Yards									
Long Reception									
TD Receptions									

	Car	eer Highs
Receptions	4	vs. Iowa, 2020
Receiving Yards	41	vs. Iowa, 2020
Long Reception	26	vs. Vanderbilt, 2019
TD Receptions	1	Multiple Times



#88 Garrett Miller R-Freshman Tight End

2020 GAME-BY-GAME RECEIVING STATS

Opponent	Rec	Yds	Avg	TD	Long
Iowa Illinois Wisconsin Northwestern Minnesota Rutgers	0	0	0.0	0	Ō
Nebraska Indiana TBA	0	0	0.0	0	
Totals	U	U	0.0	U	0

Career Receiving Totals									
Year	Rec	Yds	Avg/C	TD	Long				
2020	0	0	0.0	0	Õ				


Career Highs

Receptions	
Receiving Yards	
Long Reception	
TD Receptions	



#1 Dedrick Mackey Junior Cornerback

2020 GAME-BY-GAME DEFENSIVE STATS





#5 George Karlaftis Sophomore Defensive End

2020 GAME-BY-GAME DEFENSIVE STATS



#6 Jalen Graham Sophomore Safety

TFL	Sacks	Misc.	Opponent	U-A-T	TFL	Sacks	Misc.	Opponent	U-A-T	TFL	Sacks	Misc.
0.0	0.0	FF	lowa Illinois Wisconsin Northwestern Minnesota Rutgers Nebraska Indiana TBA	2-1-3	1.0	1.0	-	lowa Illinois Wisconsin Northwestern Minnesota Rutgers Nebraska Indiana TBA	3-0-3	0.0	0.0	FF
0.0	0.0	FF	Totals	2-1-3	1.0	1.0	-	Totals	3-0-3	0.0	0.0	FF

Career Defensive Totals				Career Defensive Totals					Career Defensive Totals					
Year	U-A-T	TFL	Sac	ks Misc.	Year	U-A-T	TFL	Sacks	Misc.	Year	U-A-T	TFL	Sacks	Misc.
2018	6-2-8	0.0	0.0	2 PBU	2019	30-24-54	17.0	7.5	INT, 2 PBU,	2019	24-13-37	2.5	0.0	PBU
2019	33-7-40	3.0	1.0	3 INT, 7 PBU					2 FR, FF	2020	3-0-3	0.0	0.0	FF
2020	5-1-6	0.0	0.0	FF	2020	2-1-3	1.0	1.0	-	Totals	27-13-40	2.5	0.0	PBU, FF
Totals	44-10-54	3.0	1.0	3 INT, 9 PBU,	Totals	32-25-57	18.0	8.5	INT, 2 PBU,					
				FF					2 FR, FF					

Career Highs	Career Highs	Career Highs				
Total Tackles99vs. Vanderbilt, 2019	Total Tackles	Total Tackles				
Solo Tackles7 vs. Vanderbilt, 2019	Solo Tackles5	Solo Tackles7 vs. Nebraska, 2019				
Tackles for Loss 1.0Multiple times	Tackles for Loss	Tackles for Loss				
Sacks vs. Indiana, 2019	Sacks 1.5 vs. Minnesota, 2019	Sacks				
PBUs vs. TCU, 2019	PBUsTwice	PBUs vs. Indiana, 2019				



#8 Anthony Watts 5th-Year **Defensive Tackle**

2020 GAME-BY-GAME DEFENSIVE STATS

Opponent	U-A-T	TFL	Sacks	Misc.
Iowa	0-0-0	0.0	0.0	-
Illinois				
Wisconsin				
Northwestern				
Minnesota				
Rutgers				
Nebraska				
Indiana				
TBA				
Totals	0-0-0	0.0	0.0	-



2020 GAME-BY-GAME DEFENSIVE STATS



2020 GAME-BY-GAME DEFENSIVE STATS

cks	Misc.	Opponent	U-A-T	TFL	Sacks	Misc.	Opponent	U-A-T	TFL	Sacks	Misc.
	-	lowa Illinois Wisconsin Northwestern Minnesota Rutgers Nebraska Indiana TBA	1-0-1	0.0	0.0	-	lowa Illinois Wisconsin Northwestern Minnesota Rutgers Nebraska Indiana TBA	7-0-7	0.0	0.0	-
	-	Totals	1-0-1	0.0	0.0	-	Totals	7-0-7	0.0	0.0	-

#9

Neal

5th-Year

	Career Defensive Totals					Career Defensive Totals					Career Defensive Totals			
Year	U-A-T	TFL	Sacks	Misc.	Year	U-A-T	TFL	Sacks	s Misc.	Year	U-A-T	TFL	Sacks	Misc.
2017	1-0-1	0.0	0.0		2016	8-3-11	3.0	1.0	-	2018	1-0-1	0.0	0.0	-
2018	22-20-42	3.5	1.0	INT, 2 PBU	2017	18-4-22	5.5	2.0 2	2 FF, FR, PBU	2019	29-6-35	1.0	0.0	3 INT, TD,
2019	18-17-35	7.0	2.0	-	2018	17-13-30	3.0	1.0	2 PBU					PBU
2020	0-0-0	0.0	0.0	-	2019	DNP				2020	7-0-7	0.0	0.0	-
Totals	41-37-78	10.5	3.0	INT, 2 PBU	2020	1-0-1	0.0	0.0		Totals	37-6-43	1.0	0.0	3 INT, TD,
					Totals	44-20-64	11.5	4.0	2 FF, FR 3 PBU					PBU

Career Highs	Career Highs	Career Highs
Total Tackles77	Total Tackles66	Total Tackles77
Solo TacklesTwice	Solo Tackles5at Nebraska, 2016	Solo Tackles7
Tackles for Loss 2.0 at Wisconsin, 2019	Tackles for Loss	Tackles for Loss 1.0 at Penn State, 2019
Sacks Multiple Times	Sacks Multiple Times	Sacks
PBUsTwice	PBUsTwice	PBUs vs. Maryland, 2019



#26 Marvin Grant ^{R-Freshman} Safety

2020 GAME-BY-GAME DEFENSIVE STATS

Opponent	U-A-T	TFL	Sacks	Misc.
lowa	DNP			
Illinois				
Wisconsin				
Northwestern				
Minnesota				
Rutgers				
Nebraska				
Indiana				
TBA				
Totals				



#29 Simeon Smiley ^{5th-Year} Safety

2020 GAME-BY-GAME DEFENSIVE STATS



#36 Jaylan Alexander _{Junior} Linebacker

Opponent	t U-A-1	r tfl	Sacks	Misc.	Opponent	U-A-T	TFL	Sacks	Misc.
lowa Illinois Wisconsin Northweste Minnesota Rutgers	0-0-0 ern	0.0	0.0	-	lowa Illinois Wisconsin Northwestern Minnesota Rutgers	6-4-10	0.0	0.0	FF
Nebraska Indiana <u>TBA</u>					Nebraska Indiana <u>TBA</u>				
Totals	0-0-0	0.0	0.0	-	Totals	6-4-10	0.0	0.0	FF


Career Defensive Totals						Career D	e Totals		Career Defensive Totals					
Year	U-A-T	TFL	Sacks	Misc.	Year	U-A-T	TFL	Sacks	Misc.	Year	U-A-T	TFL	Sacks	Misc.
2019	2-0-2	0.0	0.0	-	2017	13-4-17	0.0	0.0	PBU	2018	14-9-23	0.0	0.0	-
2020					2018	18-5-23	1.0	0.0	INT, 7 PBU	2019	31-10-41	6.0	0.0	FR, PBU
Totals	2-0-2	0.0	0.0	-	2019	19-8-27	1.5	1.0	INT, 3 PBU	2020	6-4-10	0.0	0.0	FF
					2020	0-0-0	0.0	0.0		Totals	51-23-74	6.0	0.0	FR, PBU, FF
					Totals	50-17-67	2.5	1.0 21	NT, 11 PBU					

Career Highs	Career Highs	Career Highs
Total TacklesTwice	Total Tackles6 at Nebraska, 2018	Total Tackles 10 Twice, Last vs. Iowa, 2020
Solo TacklesTwice	Solo Tackles	Solo Tackles 6 Twice, Last vs. Iowa, 2020
Tackles for Loss	Tackles for Loss 1.0Twice	Tackles for Loss
Sacks	Sacks vs. TCU, 2019	Sacks
PBUs	PBUs Multiple Times	PBUsat Iowa, 2019



#38 **Brennan** Thieneman 5th-Year Safety

2020 GAME-BY-GAME DEFENSIVE STATS





#55 Derrick **Barnes** Senior Linebacker

2020 GAME-BY-GAME DEFENSIVE STATS



#58 Branson Deen Sophomore Defensive End

TFL	Sacks	Misc.	Opponent	U-A-T	TFL	Sacks	Misc.	Opponent	U-A-T	TFL	Sacks	Misc.
0.0	0.0	FR	lowa Illinois Wisconsin Northwestern Minnesota Rutgers Nebraska Indiana TBA	5-0-5	0.0	0.0	-	lowa Illinois Wisconsin Northwestern Minnesota Rutgers Nebraska Indiana <u>TBA</u>	0-0-0	0.0	0.0	-
0.0	0.0	FR	Totals	5-0-5	0.0	0.0	-	Totals	0-0-0	0.0	0.0	-


	Career Defensive Totals					Career De	fensive 1	Totals		Career Defensive Totals				
Year	U-A-T	TFL	Sack	s Misc.	Year	U-A-T	TFL	Sack	s Misc.	Year	U-A-T	TFL	Sacks	Misc.
2017	0-1-1	0.0	0.0	-	2017	10-6-16	0.5	0.0	-	2019	7-1-8	0.0	0.0	PBU
2018	27-6-33	0.0	0.0	3 PBU	2018	61-31-92	8.0	3.0	-	2020	0-0-0	0.0	0.0	-
2019	34-15-49	1.5	0.0	2 PBU, FF	2019	47-16-63	11.0	7.5	2 PBU, FF, FR	Totals	7-1-8	0.0	0.0	PBU
2020	4-1-5	0.0	0.0	FR	2020	5-0-5	0.0	0.0						
Totals	65-23-88	1.5	0.0	5 PBU, FF, FR	Totals	123-53-176	5 19.5	10.5	2 PBU, FF,					
									FR					

Career Highs	Career Highs					
Total Tackles	Total Tackles	Total TacklesTwice				
Solo Tackles	Solo Tackles99vs. Missouri, 2018	Solo TacklesTwice				
Tackles for Loss 1.0at Northwestern, 2019	Tackles for Loss	Tackles for Loss				
Sacks	Sacks vs. Indiana, 2019	Sacks				
PBUs Nultiple times	PBUs Twice	PBUsat Northwestern, 2019				



#90 Lawrence Johnson Sophomore Defensive Tackle

2020 GAME-BY-GAME DEFENSIVE STATS





Semisi Fakasiieiki ^{5th-Year} Linebacker

#97

2020 GAME-BY-GAME DEFENSIVE STATS



#99 Jack Sullivan Sophomore Defensive Tackle

FL	Sacks	Misc.	Opponent	U-A-T	TFL	Sacks	Misc.	Opponent	U-A-T	TFL	Sacks	Misc.
).0	0.0	-	lowa Illinois Wisconsin Northwestern Minnesota Rutgers Nebraska Indiana TBA	2-0-2	0.0	0.0	-	lowa Illinois Wisconsin Northwestern Minnesota Rutgers Nebraska Indiana TBA	0-0-0	0.0	0.0	_
0.0	0.0	-	Totals	2-0-2	0.0	0.0	-	Totals	0-0-0	0.0	0.0	-

Career Defensive Totals				Career Defensive Totals					Career Defensive Totals					
Year	U-A-T	TFL	Sacks	Misc.	Year	U-A-T	TFL	Sacks	Misc.	Year	U-A-T	TFL	Sacks	Misc.
2019	9-12-21	0.5	0.0	-	2018	4-4-8	1.0	0.0	-	2019	4-9-13	0.0	0.0	5 PBU
2020	0-1-1	0.0	0.0	-	2019	23-15-38	2.5	1.0	-	2020	0-0-0	0.0	0.0	-
Totals	9-13-22	0.5	0.0	-	<u>2020</u>	2-0-2	0.0	0.0	-	Totals	4-9-13	0.0	0.0	5 PBU
					Totals	29-19-48	3.5	1.0	-					

Career Highs	Career Highs	Career Highs				
Total Tackles 4 Multiple times Solo Tackles 3 vs. Indiana, 2019 Tackles for Loss 0.5 at Iowa, 2019 Sacks PBUs PBUs	Total Tackles 8 at Wisconsin, 2019 Solo Tackles 7 at Wisconsin, 2019 Tackles for Loss 1.0 Multiple times Sacks 1.0 vs. Maryland, 2019 PBUs	Total Tackles 3 at Northwestern, 2019 Solo Tackles 1 Multiple Times Tackles for Loss Sacks Sacks PBUs 3 vs. Vanderbilt, 2019				

Date	Opponent		Score	Overall	Conference	Time	Attend
* Oct 24, 2020	IOWA	W	24-20	1-0	1-0	3:21	900

The Automated ScoreBook Purdue Overall Team Statistics (as of Oct 27, 2020) All games

Team Statistics	PUR	OPP
SCORING	24	20
Points Per Game	24.0	20.0
Points Off Turnovers	7	3
FIRST DOWNS	24	19
Rushing	7	9
Passing	14	10
Penalty	3	0
RUSHING YARDAGE	104	195
Yards gained rushing	130	205
Yards lost rushing	26	10
Rushing Attempts	27	36
Average Per Rush	3.9	5.4
Average Per Game	104.0	195.0
TDs Rushing	0	2
PASSING YARDAGE	282	265
Comp-Att-Int	31-50-2	22-39-0
Average Per Pass	5.6	6.8
5	9.1	12.0
Average Per Catch	282.0	265.0
Average Per Game		
TDs Passing	3	0
TOTAL OFFENSE	386	460
Total Plays	77	75
Average Per Play	5.0	6.1
Average Per Game	386.0	460.0
KICK RETURNS: #-Yards	2-33	3-65
PUNT RETURNS: #-Yards	0-0	3-37
INT RETURNS: #-Yards	0-0	2-16
KICK RETURN AVERAGE	16.5	21.7
PUNT RETURN AVERAGE	0.0	12.3
INT RETURN AVERAGE	0.0	8.0
FUMBLES-LOST	0-0	3-2
PENALTIES-Yards	3-21	10-100
Average Per Game	21.0	100.0
PUNTS-Yards	6-285	6-265
Average Per Punt	47.5	44.2
Net punt average	41.3	44.2
KICKOFFS-Yards	5-325	4-260
Average Per Kick	65.0	65.0
Net kick average	42.0	44.2
TIME OF POSSESSION/Game	30:11	29:49
3RD-DOWN Conversions	6/16	4/13
3rd-Down Pct	38%	31%
4TH-DOWN Conversions	1/1	1/2
4th-Down Pct	100%	50%
SACKS BY-Yards	1-9	2-19
MISC YARDS	0	0
TOUCHDOWNS SCORED	3	2
FIELD GOALS-ATTEMPTS	1-1	2-2
ON-SIDE KICKS	0-0	0-0
RED-ZONE SCORES	(4-5) 80%	(4-5) 80%
RED-ZONE TOUCHDOWNS	(3-5) 60%	(2-5) 40%
PAT-ATTEMPTS	(3-3) 100%	(2-2) 100%
ATTENDANCE	900	(2-2) 100 %
Games/Avg Per Game	1/900	0/0
Neutral Site Games	1/900	0/0
NEULIAI SILE GAILIES		0/0
Score by Quarters 1st 2nd 3rd 4th OT Total		
Purdue 7 7 0 10 0 24		

Purdue	7	7	0	10	0	24
Opponents	0	17	0	3	0	20

The Automated ScoreBook Purdue Overall Individual Statistics (as of Oct 27, 2020) All games

Rushing	gp-gs	att	gain	loss	net	avg	td	lg avg/g
Zander Horvath	1-0	21	130	1	129	6.1	0	33 129.0
Milton Wright	1-1	1	0	2	-2	-2.0	0	0 -2.0
Team	1-0	3	0	4	-4	-1.3	0	0 -4.0
Aidan O'Connell	1-1	2	0	19	-19	-9.5	0	0 -19.0
Total	1	27	130	26	104	3.9	0	33 104.0
Opponents	1	36	205	10	195	5.4	2	21 195.0

Punt Returns	no.	yds	avg	td	lg
Total	0	0	0.0	0	0
Opponents	3	37	12.3	0	25
Interceptions	no.	yds	avg	td	lg
Total	0	0	0.0	0	0
Opponents	2	16	8.0	0	16
Kick Returns	no.	yds	avg	td	lg
Milton Wright	1	16	16.0	0	16
TJ Sheffield	1	17	17.0	0	17
Total	2	33	16.5	0	17
Opponents	3	65	21.7	0	28
Fumble Returns	no.	yds	avg	td	lg
Total	0	0	0.0	0	0
Opponents	0	0	0.0	0	0

Passing	gp-gs	effic	comp-att-int	pct	yds	td	lg avg/g
Aidan O'Connell	1-1	121.18	31-50-2	62.0	282	3	22 282.0
Total	1	121.18	31-50-2	62.0	282	3	22 282.0
Opponents	1	113.49	22-39-0	56.4	265	0	40 265.0

Receiving	gp-gs	no.	yds	avg	td	lg	avg/g
David Bell	1-1	13	121	9.3	3	22	121.0
Milton Wright	1-1	7	85	12.1	0	20	85.0
Payne Durham	1-1	4	41	10.2	0	16	41.0
Amad Anderson	1-1	2	9	4.5	0	5	9.0
Jared Sparks	1-0	2	6	3.0	0	6	6.0
Zander Horvath	1-0	2	5	2.5	0	5	5.0
Maliq Carr	1-0	1	15	15.0	0	15	15.0
Total	1	31	282	9.1	3	22	282.0
Opponents	1	22	265	12.0	0	40	265.0

The Automated ScoreBook Purdue Overall Individual Statistics (as of Oct 27, 2020) All games

			PA	Г											
Scoring	td fg	kick	rush	rcv	pass	dxp saf	pts	Total Offense	g	plays	s rush	pass	s tota	al av	g/g
David Bell	3 -	-	-	-	-		18	Aidan O'Connell	1	52	2 -19	282	2 26	3 26	3.0
J.D. Dellinger	- 1-1	3-3	-	-	-		6	Zander Horvath	1	21	129	() 12	9 12	9.0
Total	3 1-1	3-3	-	-	-		24	Milton Wright	1	1	-2	() -	2 -2	2.0
Opponents	2 2-2	2 2-2	-	-	-		20	Team	1	3	-4	() -	4 -	4.0
						•		Total	1	77	/ 104	282	2 38	6 38	6.0
								Opponents	1	75	5 195	26	5 46	0 46	0.C
Field Goals	fg	oct. 01-19	20-29	30-39	40-49	9 50-99	lg blk	Punting	no.	yds	avg	g tb	fc i2	0 50+	blk
J.D. Dellinger	1-1 10	0.0 0.0	1-1	0-0	0-0	0-0	29 0	Brooks Cormier	6	285	47.5 5	8 0	2	22	0
-								Total	6	285	47.5 5	8 0	2	22	0
FG Sequence	Purdue			Орро	nents			Opponents	6	265	44.2 5	2 0	3	23	0
lowa	(29)			(27),(33)										
	-							Kickoffs	no	vds	ava	h oh	retn	net	vdIn

Numbers in (parentheses) indicate field goal was made.

blk
0
0
0
ydln
23
20

The Automated ScoreBook Purdue Overall Individual Statistics (as of Oct 27, 2020) All games

All Purpose	g	rush	rcv	pr	kr	ir	total avg/g
Zander Horvath	1	129	5	0	0	0	134 134.0
David Bell	1	0	121	0	0	0	121 121.0
Milton Wright	1	-2	85	0	16	0	99 99.0
Payne Durham	1	0	41	0	0	0	41 41.0
TJ Sheffield	1	0	0	0	17	0	17 17.0
Maliq Carr	1	0	15	0	0	0	15 15.0
Amad Anderson	1	0	9	0	0	0	9 9.0
Jared Sparks	1	0	6	0	0	0	6 6.0
Team	1	-4	0	0	0	0	-4 -4.0
Aidan O'Connell	1	-19	0	0	0	0	-19 -19.0
Total	1	104	282	0	33	0	419 419.0
Opponents	1	195	265	37	65	16	578 578.0

The Automated ScoreBook Purdue Overall Defensive Statistics (as of Oct 27, 2020) All games

			Та	ckles		Sacks	Pass de	fense	Fumbles		blkd	
# Defensive Leaders	gp-gs	ua	а	tot	tfl/yds	no-yds	int-yds bi	rup qbh	rcv-yds	ff	kick	saf
36 J. Alexander	1-1	6	4	10						1		
23 Cory Trice	1-1	7		7								
15 DaMarcus Mitchell	1-1	5	1	6	1.0-1							
1D Dedrick Mackey	1-1	5	1	6						1		
38 Brennan Thieneman	1-1	4	1	5					1-0			
55 Derrick Barnes	1-1	5		5								
18 Cam Allen	1-1	4	1	5					1-0			
5D George Karlaftis	1-1	2	1	3	1.0-9	1.0-9						
6D Jalen Graham	1-1	3		3						1		
43 Kieren Douglas	1-0	2		2								
21 Sanoussi Kane	1-0	1	1	2								
97 Semisi Fakasiieiki	1-0	2		2								
17 DJ Johnson	1-0	1		1								
69 Greg Long	1-1	1		1								
5G Jimmy McKenna	1-0	1		1								
20 Alfred Armour	1-1		1	1								
9 Lorenzo Neal	1-0	1		1								
1C Geovante' Howard	1-0	1		1				2.				
90 Lawrence Johnson	1-1		1	1								
Total	1	51	12	63	2-10	1-9		2.	2-0	3		
Opponents	1	42	24	66	5-24	2-19	2-16	3.				

INDIVIDUAL GAME HIGHS

Rushes	21	Zander Horvath vs Iowa (Oct 24, 2020)
Yards Rushing	129	Zander Horvath vs Iowa (Oct 24, 2020)
Long Rush	33	Zander Horvath vs Iowa (Oct 24, 2020)
Pass attempts	50	Aidan O'Connell vs Iowa (Oct 24, 2020)
Pass completions	31	Aidan O'Connell vs Iowa (Oct 24, 2020)
Yards Passing	282	Aidan O'Connell vs Iowa (Oct 24, 2020)
TD Passes	3	Aidan O'Connell vs Iowa (Oct 24, 2020)
Long Pass	22	Aidan O'Connell vs Iowa (Oct 24, 2020)
Receptions	13	David Bell vs Iowa (Oct 24, 2020)
Yards Receiving	121	David Bell vs Iowa (Oct 24, 2020)
TD Receptions	3	David Bell vs Iowa (Oct 24, 2020)
Long Reception	22	David Bell vs Iowa (Oct 24, 2020)
Field Goals	1	J.D. Dellinger vs Iowa (Oct 24, 2020)
Long Field Goal	29	J.D. Dellinger vs Iowa (Oct 24, 2020)
Punts	6	Brooks Cormier vs Iowa (Oct 24, 2020)
Punting Avg	47.5	Brooks Cormier vs Iowa (Oct 24, 2020)
Long Punt	58	Brooks Cormier vs Iowa (Oct 24, 2020)
Punts inside 20	2	Brooks Cormier vs Iowa (Oct 24, 2020)
Long Kickoff Return	17	TJ Sheffield vs Iowa (Oct 24, 2020)
Tackles	10	J. Alexander vs Iowa (Oct 24, 2020)
Sacks	1.0	George Karlaftis vs Iowa (Oct 24, 2020)
Tackles For Loss	1.0	George Karlaftis vs Iowa (Oct 24, 2020)
	1.0	DaMarcus Mitchell vs Iowa (Oct 24, 2020)

TEAM GAME HIGHS

Rushes	27	vs Iowa (Oct 24, 2020)
Yards Rushing	104	vs Iowa (Oct 24, 2020)
Yards Per Rush	3.9	vs Iowa (Oct 24, 2020)
Pass attempts	50	vs Iowa (Oct 24, 2020)
Pass completions	31	vs Iowa (Oct 24, 2020)
Yards Passing	282	vs Iowa (Oct 24, 2020)
Yards Per Pass	5.6	vs Iowa (Oct 24, 2020)
TD Passes	3	vs Iowa (Oct 24, 2020)
Total Plays	77	vs Iowa (Oct 24, 2020)
Total Offense	386	vs Iowa (Oct 24, 2020)
Yards Per Play	5.0	vs Iowa (Oct 24, 2020)
Points	24	vs Iowa (Oct 24, 2020)
Sacks By	1	vs Iowa (Oct 24, 2020)
First Downs	24	vs Iowa (Oct 24, 2020)
Penalties	3	vs Iowa (Oct 24, 2020)
Penalty Yards	21	vs Iowa (Oct 24, 2020)
Turnovers	2	vs Iowa (Oct 24, 2020)
Punts	6	vs Iowa (Oct 24, 2020)
Punting Avg	47.5	vs Iowa (Oct 24, 2020)
Long Punt	58	vs Iowa (Oct 24, 2020)
Punts inside 20	2	vs Iowa (Oct 24, 2020)

OPPONENT INDIVIDUAL GAME HIGHS

Rushes	16	Goodson,Tyler, vs Iowa (Oct 24, 2020)
Yards Rushing	77	Goodson,Tyler, vs Iowa (Oct 24, 2020)
TD Rushes	1	Petras, Spencer, vs Iowa (Oct 24, 2020)
	1	Sargent,Mekhi, vs Iowa (Oct 24, 2020)
Long Rush	21	Sargent,Mekhi, vs Iowa (Oct 24, 2020)
Pass attempts	39	Petras, Spencer, vs Iowa (Oct 24, 2020)
Pass completions	22	Petras, Spencer, vs Iowa (Oct 24, 2020)
Yards Passing	265	Petras, Spencer, vs Iowa (Oct 24, 2020)
Long Pass	40	Petras, Spencer, vs Iowa (Oct 24, 2020)
Receptions	5	Goodson,Tyler, vs Iowa (Oct 24, 2020)
	5	LaPorta,Sam, vs Iowa (Oct 24, 2020)
Yards Receiving	71	LaPorta,Sam, vs Iowa (Oct 24, 2020)
Long Reception	40	Goodson,Tyler, vs Iowa (Oct 24, 2020)
Field Goals	2	Duncan,Keith, vs Iowa (Oct 24, 2020)
Long Field Goal	33	Duncan,Keith, vs Iowa (Oct 24, 2020)
Punts	6	Taylor,Tory, vs Iowa (Oct 24, 2020)
Punting Avg	44.2	Taylor,Tory, vs Iowa (Oct 24, 2020)
Long Punt	52	Taylor,Tory, vs Iowa (Oct 24, 2020)
Punts inside 20	2	Taylor,Tory, vs Iowa (Oct 24, 2020)
Long Punt Return	25	Jones,Charlie, vs Iowa (Oct 24, 2020)
Long Kickoff Return	28	Smith-Marsette, vs Iowa (Oct 24, 2020)
Tackles	13	Koerner,Jack, vs Iowa (Oct 24, 2020)
Sacks	1.0	Wade,B., vs Iowa (Oct 24, 2020)
Tackles For Loss	2.5	Nixon,Daviyon, vs Iowa (Oct 24, 2020)
Interceptions	1	Hankins,Matt, vs Iowa (Oct 24, 2020)
	1	Wade,B., vs Iowa (Oct 24, 2020)

OPPONENT TEAM GAME HIGHS

Rushes	36	vs Iowa (Oct 24, 2020)
Yards Rushing	195	vs Iowa (Oct 24, 2020)
Yards Per Rush	5.4	vs Iowa (Oct 24, 2020)
TD Rushes	2	vs Iowa (Oct 24, 2020)
Pass attempts	39	vs Iowa (Oct 24, 2020)
Pass completions	22	vs Iowa (Oct 24, 2020)
Yards Passing	265	vs Iowa (Oct 24, 2020)
Yards Per Pass	6.8	vs Iowa (Oct 24, 2020)
Total Plays	75	vs Iowa (Oct 24, 2020)
Total Offense	460	vs Iowa (Oct 24, 2020)
Yards Per Play	6.1	vs Iowa (Oct 24, 2020)
Points	20	vs Iowa (Oct 24, 2020)
Sacks By	2	vs Iowa (Oct 24, 2020)
First Downs	19	vs Iowa (Oct 24, 2020)
Penalties	10	vs Iowa (Oct 24, 2020)
Penalty Yards	100	vs Iowa (Oct 24, 2020)
Turnovers	2	vs Iowa (Oct 24, 2020)
Interceptions By	2	vs Iowa (Oct 24, 2020)
Punts	6	vs Iowa (Oct 24, 2020)
Punting Avg	44.2	vs Iowa (Oct 24, 2020)
Long Punt	52	vs Iowa (Oct 24, 2020)
Punts inside 20	2	vs Iowa (Oct 24, 2020)
Long Punt Return	25	vs Iowa (Oct 24, 2020)